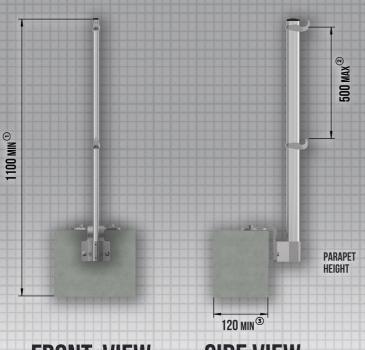


DIMENSIONS

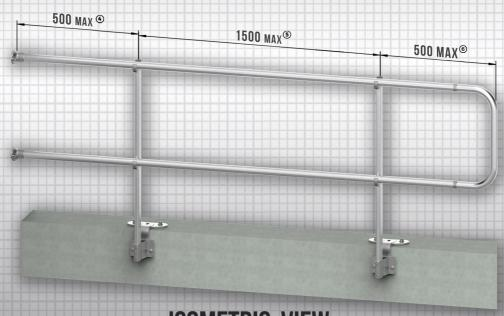




| Parapet H. | Upright H. |
|---------------|------------|
| 201 to 300 mm | 900 mm |
| 301 to 400 mm | 800 mm |
| 401 to 500 mm | 700 mm |
| 501 ta 600 mm | 600 mm |
| 601 ta 700 mm | 500 mm |
| 701 ta 800 mm | 400 mm |
| | |

FRONT VIEW

SIDE VIEW



ISOMETRIC VIEW

LONGDYES

Z-TYPE BRACKET

EN14122-3:2016

Z-type bracket is adapted to attach to the parapet below the covering. Therefore the installation of the guardrail does not interfere with the tightness of the parapet, guaranteed by the covering. Z-type bracket apply several thickness of parapet, 70mm, 130 mm and 160mm.

- ① The minimum vertical height of post is 900mm
- ② The maximum height between handrail and kneerail is 500mm
- 3 The minimum thickness of parapet should be greater than 120mm.
- ◆ The maximum distance between wall and first post is 500mm.
- (5) The maximum allowed interval is 1500mm (FN14177-3)
- 6 The maximum distance between last post and free end is 500mm



FOLDABLE

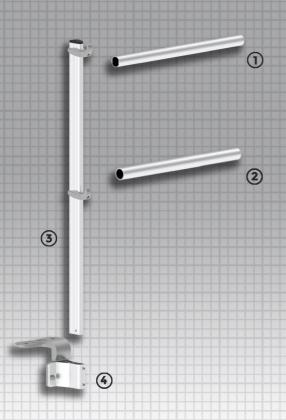
Z TYPE BRACKET GUARDRAIL ALSO PAIRS WITH... 500 MAX 1100 MIN **CURVED** SIDE **FRONT** 500 MAX 1100 MIN **INCLINED** SIDE **FRONT** 500 MAX 1100 MIN 311 110

FRONT


SIDE

PARTS & ASSEMBLY






- Handrail
 φ40 mm tube
- 3 Upright module Tube fixing, profile, plastic cap included
- 4 Base Z type bracket




Insert upright module into Z type bracket base then fix it by set screws



Put Z type bracket atop of parapet

Put 2 type bracket atop of parapet barrier then fix it by taper screws

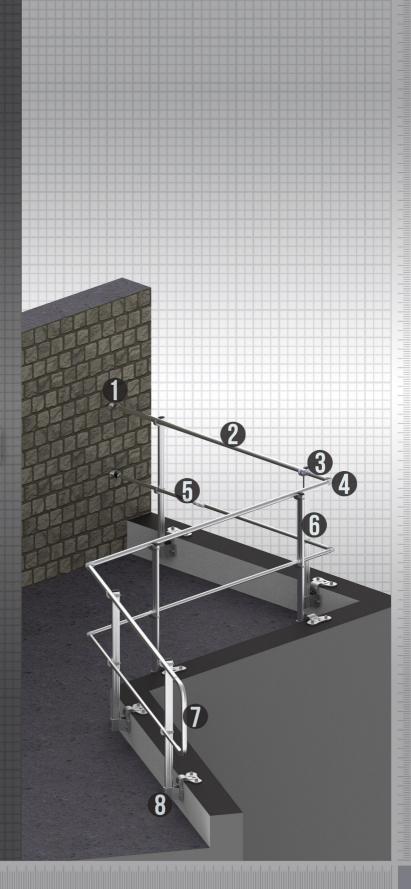


STED US

Put handrail and kneerail onto tube fixing then fix them by tightening screws





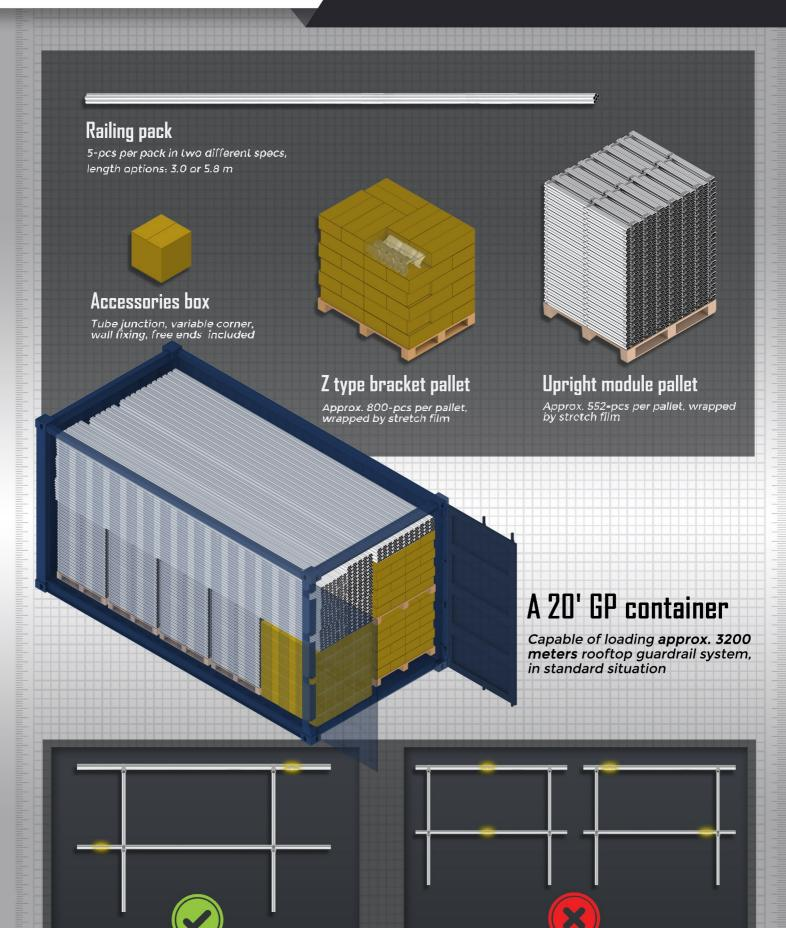


PACKING

TUBE JUNCTION RECOMMENDED POSITIONING



NOT RECOMMENDED POSITIONING







www.longdyes.com



OFFICE

ROOM 3006, TOWER 3, EXCELLENCE CENTURY CENTER, No.31 Longcheng Road, Qingdao, China

> PHONE: +86 532 83932416 MAIL: info@longdyes.com

FACTORY

NO.8 BAOLULAI ROAD, Qingdao, China